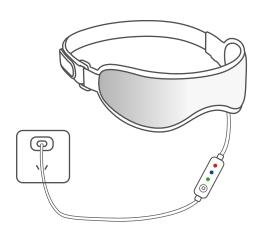
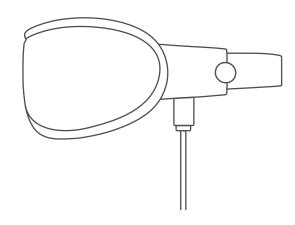
iFlo Quick User Guide

Quick User Guide

1. Connect control cable with CE/FCC approved power plug or power bank.



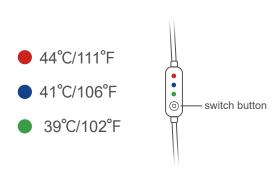


2.Short press the switch button to turn on.

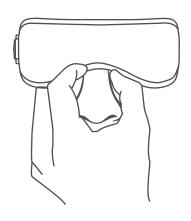
1st press: red light on (high level)

2nd press: blue light on (medium level)

3rd press: green light on (low level)



3.Wear eye mask and adjust nasal area for better eye lids contact. Enjoy the warm compress and after 12 minutes, the eye mask will be switched off automatically.





VisuScience Meditech Co., Ltd.

Add: Room 501,503 Ruiyun 5 No. 99 Furongzhongsan Rd., Wuxi 214192, China. Tel:+86-510-85757880

E-mail:info@visuscience.com Web: www.visuscience.com

